

Management Letter

City of North Mankato

North Mankato, Minnesota

For the Year Ended December 31, 2017





June 19, 2018



Management, Honorable Mayor and City Council City of North Mankato, Minnesota

We have audited the financial statements of the governmental activities, the business-type activities, each major fund and the aggregate remaining fund information of the City of North Mankato (the City) for the year ended December 31, 2017 and have issued our report thereon dated June 19, 2018. Professional standards require that we provide you with information about our responsibilities under generally accepted auditing standards and *Government Auditing Standards*, as well as certain information related to the planned scope and timing of our audit. We have communicated such information in our letter to you dated November 16, 2017. Professional standards also require that we communicate to you the following information related to our audit.

Our Responsibility Under Auditing Standards Generally Accepted in the United States of America and Government Auditing Standards

As stated in our engagement letter, our responsibility, as described by professional standards, is to express opinions about whether the financial statements prepared by management with your oversight are fairly presented, in all material respects, in conformity with accounting principles generally accepted in the United States of America. Our audit of financial statements does not relieve you or your management of your responsibilities.

Our responsibility is to plan and perform the audit to obtain reasonable, but not absolute, assurance that the financial statements are free of material misstatement. As part of our audit, we considered the internal control of the City. Such considerations were solely for the purpose of determining our audit procedures and not to provide any assurance concerning such internal control. We are responsible for communicating significant matters related to the audit that are, in our professional judgment, relevant to your responsibilities in overseeing the financial reporting process. However, we are not required to design procedures specifically to identify such matters.

Significant Audit Findings

In planning and performing our audit of the financial statements, we considered the City's internal control over financial reporting (internal control) to determine the audit procedures that are appropriate in the circumstances for the purpose of expressing our opinions on the financial statements, but not for the purpose of expressing an opinion on the effectiveness of the City's internal control. Accordingly, we do not express an opinion on the effectiveness of the City's internal control.

Our consideration of internal control was for the limited purpose described in the preceding paragraph and was not designed to identify all deficiencies in internal control that might be material weaknesses or significant deficiencies and therefore, material weaknesses or significant deficiencies may exist that were not identified. However, as described on the following pages, we identified a certain deficiency in internal control that we consider to be a material weakness and another deficiency that we consider to be a significant deficiency.

A *deficiency in internal control* exists when the design or operation of a control does not allow management or employees, in the normal course of performing their assigned functions, to prevent, or detect and correct, misstatements on a timely basis.

A *material weakness* is a deficiency, or a combination of deficiencies, in internal control such that there is a reasonable possibility that a material misstatement of the entity's financial statements will not be prevented, or detected and corrected on a timely basis. We consider the deficiency described on the following pages as item 2017-002 to be a material weakness.

A *significant deficiency* is a deficiency, or a combination of deficiencies, in internal control that is less severe than a material weakness, yet important enough to merit attention by those charged with governance. We consider the deficiency described on the following pages as item 2017-001 to be a significant deficiency.

2017-001 Preparation of Financial Statements

Condition: As in prior years, we were requested to draft the audited financial statements and related footnote

disclosures as part of our regular audit services. Auditing standards require auditors to communicate this situation to the Council as an internal control deficiency. Ultimately, it is management's responsibility to provide for the preparation of your statements and footnotes, and the responsibility of the auditor to determine the fairness of presentation of those statements. However, based on auditing standards, it is our responsibility to inform you that this deficiency could result in a material misstatement to the financial statements that could have been prevented or detected by your management. Essentially, the auditors cannot be part of your

internal control process.

Criteria: Internal controls should be in place to ensure adequate internal control over the reliability of

financial records and reporting.

Cause: From a practical standpoint, we prepare the statements and determine the fairness of the

presentation at the same time in connection with our audit. This is not unusual for us to do with

organizations of your size.

Effect: The effectiveness of the internal control system relies on enforcement by management. The

effect of deficiencies in internal controls can result in undetected errors. As in prior years, we have instructed management to review a draft of the auditor prepared financials in detail for accuracy; we have answered any questions that management might have, and have encouraged research of any accounting guidance in connection with the adequacy and appropriateness of classification of disclosures in your statements. We are satisfied that the appropriate steps have

been taken to provide you with the completed financial statements.

Recommendation: Under these circumstances, the most effective controls lie in management's knowledge of the

Organization's financial operations. It is the responsibility of management and those charged with governance to make the decision whether to accept the degree of risk associated with this condition because of cost and other considerations. Regarding the specific situations listed above, we would offer the following specific recommendation: 1) Utilize a disclosure checklist to ensure all required disclosures are present and agree to work papers, and 2) Agree your

accounting information from your accounting software to the amounts reported in the financial

statements.

Management Response:

For now, the City's management accepts the degree of risk associated with this condition and thoroughly reviews a draft of the financial statements.

2017-002 Material Audit Adjustments

Condition: During our audit, adjustments were needed to record a number of accounting and audit

adjustments, including the following material entries:

To adjust various capital asset activity.

To adjust the coding of transfers and to record additional transfers.

Criteria: The financial statements are the responsibility of the City's management.

Cause: City staff has not prepared a year-end trial balance reflecting all necessary accounting entries.

This indicates that it would be likely that a misstatement may occur and not be detected by the

City's system of internal control. The audit firm cannot serve as a compensating control over this

deficiency.

Recommendation: We recommend that management review each journal entry, obtain an understanding of why the

entry was necessary and modify current procedures to ensure that future corrections are not

needed.

Management Response:

Effect:

Management will continue to review and gain an understanding of the audit adjustments in order to reduce the number of entries necessary for future audits.



Compliance and Other Matters

As part of obtaining reasonable assurance about whether the City's financial statements are free of material misstatement, we performed tests of its compliance with certain provisions of laws, regulations, contracts, grant agreements, and other matters noncompliance with which could have a direct and material effect on the determination of financial statement amounts. However, providing an opinion on compliance with those provisions was not an objective of our audit. While our audit provides a reasonable basis for our opinion, it does not provide a legal determination on the City's compliance with those requirements. The results of our tests disclosed no instances of noncompliance or other matters that are required to be reported in accordance with Government Auditing Standards or Minnesota statutes.

Qualitative Aspects of Accounting Practices

Management is responsible for the selection and use of appropriate accounting policies. The significant accounting policies used by the City are described in Note 1 to the financial statements. No new accounting policies were adopted and the application of existing policies were not changed during the year ended December 31, 2017. We noted no transactions entered into by the City during the year for which there is a lack of authoritative guidance or consensus. All significant transactions have been recognized in the financial statements in the proper period with the exception of those noted in Note 9.

Accounting estimates are an integral part of the financial statements prepared by management and are based on management's knowledge and experience about past and current events and assumptions about future events. Certain accounting estimates are particularly sensitive because of their significance to the financial statements and because of the possibility that future events affecting them may differ significantly from those expected. Significant estimates affecting the financial statements include the capital asset basis, the depreciation on capital assets, allowance for doubtful accounts and the liabilities for the City's Other Post-employment Benefits (OPEB) and City's pensions.

- Capital asset basis is based on estimated historical cost of the capital assets.
- Depreciation is based on the estimated useful lives of capital assets.
- Management's estimate of the allowance is based on past uncollectible accounts.
- OPEB liability is based on several factors including, but not limited to, anticipated retirement age for active employees, life expectancy, turnover, and healthcare cost trend rate.
- Management's estimate of its pension liability is based on several factors including, but not limited to, anticipated
 investment return rate, retirement age for active employees, life expectancy, salary increases and form of annuity
 payment upon retirement.

The disclosures in the financial statements are neutral, consistent, and clear. Certain financial statement disclosures are particularly sensitive because of their significance to financial statement users.

Difficulties Encountered in Performing the Audit

We encountered no significant difficulties in dealing with management in performing and completing our audit.

Corrected and Uncorrected Misstatements

Professional standards require us to accumulate all known and likely misstatements identified during the audit, other than those that are trivial, and communicate them to the appropriate level of management. During our audit material adjustments were needed to adjust various capital asset activity, to adjust the coding of transfers and to record additional transfers. Management has corrected all such misstatements. We also assisted in preparing a number of year end accounting entries. These were necessary to adjust the City's records at year end to correct ending balances. The City should establish more detailed processes and procedures to reduce the total number of entries in each category. The City will receive better and timelier information if the preparation of year-end entries is completed internally.



Disagreements with Management

For purposes of this letter, professional standards define a disagreement with management as a financial accounting, reporting, or auditing matter, whether or not resolved to our satisfaction that could be significant to the financial statements or the auditor's report. We are pleased to report that no such disagreements arose during the course of our audit.

Management Representations

We have requested certain representations from management that are included in the management representation letter dated June 19, 2018.

Management Consultations with Other Independent Accountants

In some cases, management may decide to consult with other accountants about auditing and accounting matters, similar to obtaining a "second opinion" on certain situations. If a consultation involves application of an accounting principle to the City's financial statements or a determination of the type of auditor's opinion that may be expressed on those statements, our professional standards require the consulting accountant to check with us to determine that the consultant has all the relevant facts. To our knowledge, there were no such consultations with other accountants.

Other Audit Findings or Issues

We generally discuss a variety of matters, including the application of accounting principles and auditing standards, with management each year prior to retention as the City's auditors. However, these discussions occurred in the normal course of our professional relationship and our responses were not a condition to our retention.

Other Matters

We applied certain limited procedures to the required supplementary information (RSI) (Management's Discussion and Analysis, the Schedules of Employer's Share of the Net Pension Liability, the Schedule of Changes in Net Pension Liability (Asset) and Related Ratios, the Schedules of Employer's Contributions and the Schedule of Funding Progress for Other Post-Employment Benefits Plan), which is information that supplements the basic financial statements. Our procedures consisted of inquiries of management regarding the methods of preparing the information and comparing the information for consistency with management's responses to our inquiries, the basic financial statements, and other knowledge we obtained during our audit of the basic financial statements. We did not audit the RSI and do not express an opinion or provide any assurance on the RSI.

We were engaged to report on the supplementary information (combining and individual fund financial statements and schedules), which accompany the financial statements but are not RSI. With respect to this supplementary information, we made certain inquiries of management and evaluated the form, content, and methods of preparing the information to determine that the information complies with accounting principles generally accepted in the United States of America, the method of preparing it has not changed from the prior period, and the information is appropriate and complete in relation to our audit of the financial statements. We compared and reconciled the supplementary information to the underlying accounting records used to prepare the financial statements or to the financial statements themselves.

We were not engaged to report on the introductory or statistical sections, which accompany the financial statements but are not RSI. We did not audit or perform other procedures on this other information and we do not express an opinion or provide any assurance on them.



Financial Position and Results of Operations

Our principal observations and recommendations are summarized below. These recommendations resulted from our observations made in connection with our audit of the City's financial statements for the year ended December 31, 2017.

General Fund

All general governmental functions of the City which are not accounted for in separate funds are included in the General fund.

Minnesota municipalities must maintain substantial amounts of fund balance in order to meet their liquidity and working capital needs as an operating entity. That is because a substantial portion of your revenue sources (taxes and intergovernmental revenues) are received in the last two months of each six-month cycle.

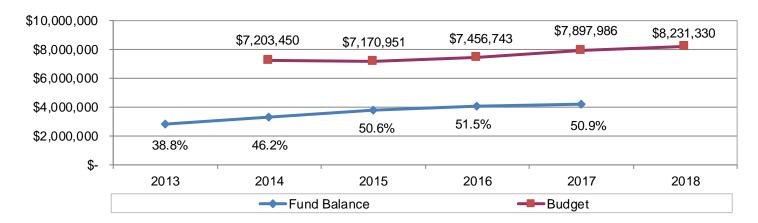
As you can see from the following information, it is necessary to maintain fund balance in order to keep pace with the increasing operating budget. *This information is also presented in graphic form below.*

| Year | Fund Balance December 31 | Budget Year | General Fund Budget | Percent of Fund Balance to Budget |
|------|-----------------------------|----------------|---------------------------|--|
| 2013 | \$ 2,794,394 | 2014 | \$ 7,203,450 * | 38.8 % |
| 2014 | 3,315,595 | 2015 | 7,170,951 | 46.2 |
| 2015 | 3,776,206 | 2016 | 7,456,743 | 50.6 |
| 2016 | 4,064,351 | 2017 | 7,897,986 | 51.5 |
| 2017 | 4,187,674 | 2018 | 8,231,330 | 50.9 |

^{*} Starting in 2014, certain special revenue funds were closed and budgeted into the General fund causing the percent of fund balance to budget for 2013 to decrease. Also, the General fund balance includes interfund receivable offset that is nonspendable.

The following is an analysis of the General fund's balance for the past five years compared to the following year's budget:

Fund Balance/Budget Comparison





The General fund balance increased by \$123,323 in 2017. The total fund balance of \$4,187,674 represents 50.9 percent of the 2018 budget. Many other organizations, including the Office of the State Auditor (the OSA) and League of Minnesota Cities (LMC) recommend that unassigned fund balance be anywhere from 35 to 50 percent of planned expenditures. We concur with those recommendations.

Although there is no legislation regulating fund balance, it is a good policy to assign intended use of fund balance. This helps address citizen concerns as to the use of fund balance and tax levels. The City should consider documenting assignments for intended use of fund balance at and above the fifty percent level. This documentation could be accomplished by an annual resolution to identify intended use of available fund balance. We recommend a minimum unassigned fund balance be approximately 40 percent to 50 percent of planned disbursements. So at the current level, the fund balance is considered about what is recommended.

The purposes and benefits of a fund balance are as follows:

- Expenditures are incurred somewhat evenly throughout the year. However, property tax and state aid revenues are not received until the second half of the year. An adequate fund balance will provide the cash flow required to finance the governmental fund expenditures.
- The City is vulnerable to legislative actions at the State and Federal level. The State continually adjusts the local government aid formulas. We also have seen the State mandate levy limits for cities over 2,500 in population. An adequate fund balance will provide a temporary buffer against those aid adjustments or levy limits.
- Expenditures not anticipated at the time the annual budget was adopted may need immediate Council action. These would include capital outlay, replacement, lawsuits and other items. An adequate fund balance will provide the financing needed for such expenditures.
- A strong fund balance will assist the City in maintaining, improving or obtaining its bond rating. The result will be better interest rates in future bond sales.

The 2017 General fund operations are summarized as follows:

| | Final Budgeted Amounts | Actual Amounts | Variance with Final Budget |
|--------------------------------------|------------------------------|-------------------|----------------------------|
| Revenues | \$ 7,760,018 | \$ 8,055,647 | \$ 295,629 |
| Expenditures | 7,897,986 | 7,987,052 | (89,066) |
| Excess (Deficiency) of Revenues | | | |
| Over (Under) Expenditures | (137,968) | 68,595 | 206,563 |
| Other Financing Sources (Uses) | | | |
| Sale of capital assets | 500 | 18,000 | 17,500 |
| Transfers in | 275,202 | 271,750 | (3,452) |
| Transfers out | (175,000) | (235,022) | (60,022) |
| Total other financing sources (uses) | 100,702 | 54,728 | (45,974) |
| Net Change in Fund Balances | \$ (37,266) | 123,323 | \$ 160,589 |
| Fund Balances, January 1 | | 4,064,351 | |
| Fund Balances, December 31 | | \$ 4,187,674 | |



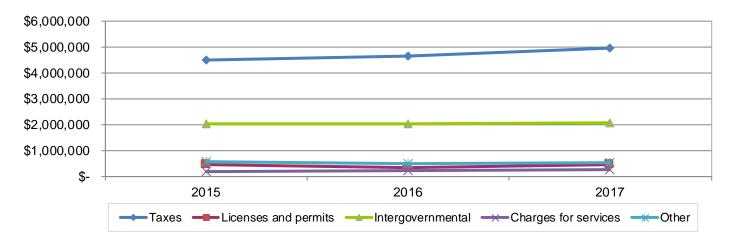
Some of the larger variance items are as follows:

- Tax revenue was over budget by \$41,468 due to the under budgeting of franchise fees and other taxes.
- Licenses and permits revenue was \$102,614 over budget due to increased rental housing license rates and more building permits issued than prior years with valuation increases of \$11,176,802.
- Intergovernmental revenue was over budget by \$45,130 mainly due to increases in police and fire aids.
- Charges for services revenue was over budget by \$57,316 mainly attributable to sales and advertising revenue at Caswell Park.
- Miscellaneous revenue was over budget by \$57,413 due to various donations including contributions for vehicle replacements.
- Public works expenditures were under budget by \$71,101 mainly due to less street maintenance than anticipated.
- Culture and recreation expenditures were over budget by \$102,497 attributable to increased activity at the library, Caswell Park and other parks which was partially offset with additional revenue.
- Transfers out were over budget \$60,022 due to contributions to the 2016 Construction fund to finance the municipal building improvement cost overruns.

A comparison of General fund revenues and transfers for the last three years is presented below:

| | | | | Percent | | |
|------------------------------|--------------|--------------|--------------|---------|--------|-----|
| | | | | of | Per | |
| Source | 2015 | 2016 | 2017 | Total | Capita | |
| Taxes | \$ 4,521,694 | \$ 4,664,566 | \$ 4,962,604 | 59.5 % | \$ 3 | 359 |
| Special Assessments | 29,140 | 26,985 | 6,796 | 0.1 | | - |
| Licenses and Permits | 448,871 | 360,412 | 470,642 | 5.7 | ; | 34 |
| Intergovernmental | 2,036,034 | 2,056,525 | 2,065,472 | 24.8 | 1: | 50 |
| Charges for Services | 199,242 | 242,214 | 278,806 | 3.3 | | 20 |
| Fines and Forfeits | 27,578 | 31,247 | 28,220 | 0.3 | | 2 |
| Investment Earnings | 3,926 | 3,978 | 5,322 | 0.1 | | - |
| Miscellaneous | 259,152 | 171,591 | 237,785 | 2.9 | | 17 |
| Transfers In | 271,750 | 279,350 | 271,750 | 3.3 | | 20 |
| Total Revenues and Transfers | \$ 7,797,387 | \$ 7,836,868 | \$ 8,327,397 | 100.0 % | \$ 6 | 02 |

General Fund Revenues by Source

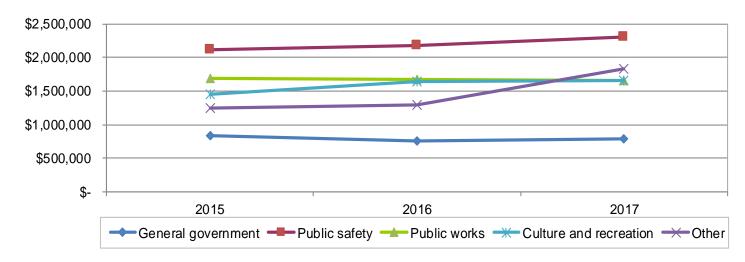




A comparison of General fund expenditures and transfers for the last three years is presented below:

| | | | | Percent of | Per | Peer Group Per |
|----------------------------------|--------------|--------------|--------------|------------|--------|-------------------|
| Program | 2015 | 2016 | 2017 | Total | Capita | Capita |
| Current | | | | | | |
| General government | 839,835 | \$ 752,144 | \$ 782,884 | 9.5 % | \$ 57 | \$ 109 |
| Public safety | 2,120,907 | 2,183,726 | 2,304,769 | 28.1 | 167 | 229 |
| Public works | 1,693,925 | 1,675,017 | 1,661,692 | 20.2 | 120 | 109 |
| Culture and recreation | 1,444,506 | 1,647,680 | 1,647,812 | 20.0 | 119 | 63 |
| Housing and economic development | 555,517 | 500,854 | 519,788 | 6.3 | 38 | 8 |
| Miscellaneous | 358,907 | 288,787 | 302,532 | 3.7 | 22 | 15 |
| Total Current | 7,013,597 | 7,048,208 | 7,219,477 | 87.8 | 523 | 533 |
| Capital Outlay | 243,875 | 314,486 | 767,575 | 9.3 | 56 | 19 |
| Debt Service | 79,513 | - | - | - | - | - |
| Transfers Out | | 186,029 | 235,022 | 2.9 | 17 | <u> </u> |
| Total Expenditures | | | | | | |
| and Transfers | \$ 7,336,985 | \$ 7,548,723 | \$ 8,222,074 | 100.0 % | \$ 596 | \$ 552 |

General Fund Expenditures by Program





Special Revenue Funds

Special revenue funds have revenue from specific sources to be used for specific purpose. Listed below are the special revenue funds of the City along with the fund balances for 2017 and 2016 and the net change:

| | Fund Ba Decem | Increase | |
|-----------------------------------|------------------|--------------|--------------|
| Fund | 2017 | 2016 | _(Decrease)_ |
| Nonmajor | | | |
| Library Endowment | \$ 48,644 | \$ 50,000 | \$ (1,356) |
| Community Development Block Grant | 15,296 | 12,849 | 2,447 |
| Local Option Sales Tax | 105,200 | 140,734 | (35,534) |
| Park Development | 5,866 | 5,866 | - |
| Port Authority | 168,507 | 211,734 | (43,227) |
| Federal Revolving Loan | 1,744,639 | 1,715,558 | 29,081 |
| Local Revolving Loan | 230,450 | 228,395 | 2,055 |
| Joint Economic Development | 1,166,288 | 361,337 | 804,951 |
| Marigold TIF #8 | (380,606) | (397,107) | 16,501 |
| Webster Redevelopment TIF #14 | 70,073 | 54,901 | 15,172 |
| National Dentex TIF #17 | 6,360 | - | 6,360 |
| Webster Avenue TIF #2 | 1,016 | 1,015 | 1 |
| LJP Enterprises TIF #18 | - | - | - |
| Ziegler Caterpillar TIF #20 | - | _ | - |
| 422 Belgrade TIF #19 | 21,885 | 12,562 | 9,323 |
| Lindsay TIF #22 | - | - | - |
| Allstate Peterbuildt TIF #21 | - | - | _ |
| D & K Powdercoating TIF #23 | | | |
| Total | \$ 3,203,618 | \$ 2,397,844 | \$ 805,774 |

Debt Service Funds

Debt Service funds are a type of governmental fund to account for the accumulation of resources for the payment of interest and principal on debt (other than enterprise fund debt).

Debt Service funds may have one or a combination of the following revenue sources pledged to retire debt as follows:

- <u>Property taxes</u> Primarily for general City benefit projects such as parks and municipal buildings. Property taxes may also be used to fund special assessment bonds which are not fully assessed.
- <u>Tax increments</u> Pledged exclusively for tax increment/economic development districts.
- <u>Capitalized interest portion of bond proceeds</u> After the sale of bonds, the project may not produce revenue (tax increments or special assessments) for a period of one to two years. Bonds are issued with this timing difference considered in the form of capitalized interest.
- Special assessments Charges to benefited properties for various improvements.

In addition to the above pledged assets, other funding sources may be received by Debt Service funds as follows:

- · Residual project proceeds from the related capital projects fund
- · Investment earnings
- State or Federal grants
- · Transfers from other funds



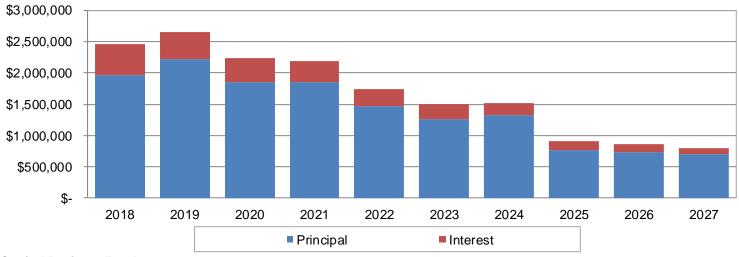
The following is a summary of Debt Service fund assets and outstanding debt as of December 31, 2017:

| Total Cash | | | | | | |
|--|---------------|-----------|-------|-----------|--------------|----------|
| | and Temporary | | Total | | Outstanding | Maturity |
| Debt Description | Inv | estments | | Assets | Debt | Date |
| General Obligation Bonds | | | | | | |
| Bond Reserve | \$ | 817,726 | \$ | 1,426,642 | \$ - | N/A |
| G.O. Capital Improvements - 2008C | | - | | - | 370,000 | 02/01/19 |
| General Obligations - 2011A | | - | | - | 2,820,000 | 02/01/34 |
| G.O. Capital Improvements - 2012A | | - | | - | 260,000 | 02/01/20 |
| General Obligations - 2014A | | 96,108 | | 113,890 | 765,000 | 12/01/29 |
| General Obligations - 2015A | | - | | - | 515,000 | 12/01/30 |
| General Obligations - 2016A | | - | | - | 465,000 | 02/01/26 |
| Total G.O. Bonds | | 913,834 | | 1,540,532 | 5,195,000 | |
| Tax Increment Bonds | | | | | | |
| Taxable G.O. Tax Increment Bonds of 2010D | | 31,814 | | 31,814 | 700,000 | 02/01/37 |
| Taxable G.O. Tax Increment Revenue Bonds of 2011B | | 31,883 | | 31,883 | 415,000 | 02/01/35 |
| Total Tax Increment Bonds | | 63,697 | | 63,697 | 1,115,000 | |
| G.O. Special Assessment Bonds | | | | | | |
| 2005D G.O. Improvement Bonds | | 259,673 | | 737,732 | _ | Matured |
| 2007A G.O. Improvement Bonds | | 388,332 | | 693,792 | 115,000 | 02/01/18 |
| 2008A G.O. Improvement Bonds | | 100 | | 27,052 | 350,000 | 02/01/10 |
| 2009D G.O. Improvement Bonds | | - | | 1,870,699 | - | 04/01/17 |
| 2010A G.O. Improvement Bonds | | _ | | 714,678 | 1,710,000 | 12/01/27 |
| 2010C G.O. Refunding Bonds | | 428,028 | | 989,223 | 2,295,000 | 02/01/22 |
| 2015A G.O. Improvement Bonds (West Carlson) | | -20,020 | | 348,286 | 2,200,000 | 02/01/22 |
| 2015A G.O. Improvement Bonds | | 24,578 | | 24,578 | 1,320,000 | 12/01/30 |
| 2015B G.O. Crossover Refunding Bonds | | 24,070 | | 24,570 | 1,630,000 | 12/01/30 |
| 2010A G.O. Improvement Bonds | | 70,870 | | 219,793 | 915,000 | 02/01/32 |
| Total G.O. Special Assessment Bonds | | ,171,581 | | 5,625,833 | 8,335,000 | 02/01/32 |
| Total C.C. Opecial Assessment Bonds | | ,171,001 | | 3,023,033 | 0,333,000 | |
| G.O. Revenue Bonds | | | | | | |
| G.O. Port Authority Taxable Refunding Bonds of 2009A | | - | | - | 345,000 | 02/01/19 |
| 2009C G.O. Sales Tax Revenue Bonds | | - | | - | 1,400,000 | 12/01/24 |
| 2010B G.O. Sales Tax Revenue Bonds | | - | | - | 450,000 | 12/01/25 |
| Total G.O. Revenue Bonds | | | | | 2,195,000 | |
| Total All Debt Service Funds | \$ 2 | 2,149,112 | \$ | 7,230,062 | \$16,840,000 | |
| Future Interest on Debt | | | | | \$ 3,077,534 | |



The City's outstanding debt is required to be funded by various resources such as special assessments, tax increments, property taxes, transfers from enterprise funds, etc. Special assessments and tax increments are usually certified once to the County for collection, but tax levies need to be certified annually. We recommend management pay particular attention to annual tax levies and transfers listed in each bond issue book to ensure proper funding of debt service. We recommend the City continue to monitor these deficits and future funding of debt service payments.

The annual debt service requirements for the next 10 years for the debt (excluding refunded bonds) detailed above are as follows:



Capital Projects Funds

Capital projects funds are used to account for the acquisition and construction of major capital facilities other than those financed by proprietary funds. The table below compares 2017 fund balances with 2016:

Const Datasaaa

| | Fund Ba | Fund Balances | | | |
|--|--------------|---------------|--------------|--|--|
| | Decem | Increase | | | |
| Fund | 2017 | 2016 | (Decrease) | | |
| Major | | | | | |
| 2014 Construction | \$ - | \$ 175,174 | \$ (175,174) | | |
| 2015 Construction | (516,017) | (1,482,589) | 966,572 | | |
| 2016 Construction | 389,771 | 258,050 | 131,721 | | |
| Nonmajor | | | | | |
| Capital Facilities and Equipment Replacement - General | 200,707 | 65,107 | 135,600 | | |
| 2011 Construction | - | (10,581) | 10,581 | | |
| 2017 Construction | (145,755) | - | (145,755) | | |
| 2018 Construction | (32,048) | <u> </u> | (32,048) | | |
| | | | | | |
| Total | \$ (103,342) | \$ (994,839) | \$ 891,497 | | |
| | | | | | |

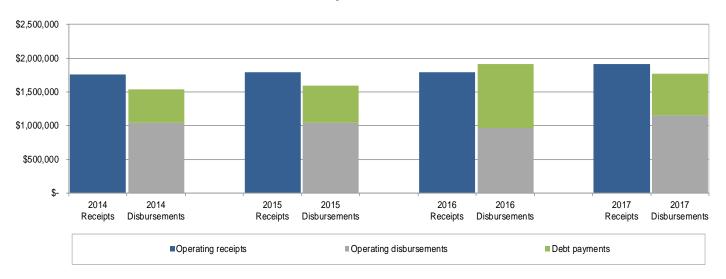
The City should analyze project's status each year and close those that are completed. The 2015 Construction fund deficit was caused by the State advancing Municipal State Aid Funds for Streets that were received in cash by the City in 2015 and 2016 but will not be recognized as revenue until available in future years.



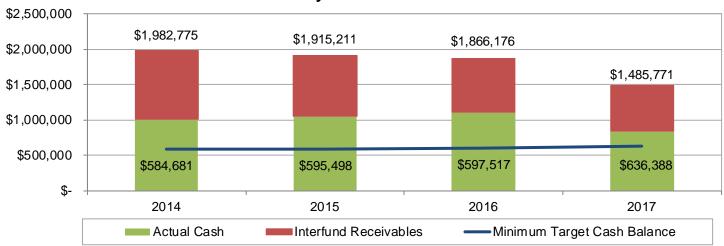
Enterprise Funds

Enterprise funds are used to account for operations that are financed and operated in a manner similar to private business enterprises-where the intent is that the costs of providing goods or services to the general public on a continuing basis be financed or recovered primarily through user charges. A comparison of enterprise fund cash flows and cash balances for the past four years is as follows:

Water Utility Fund Cash Flows



Water Utility Fund Cash Balances

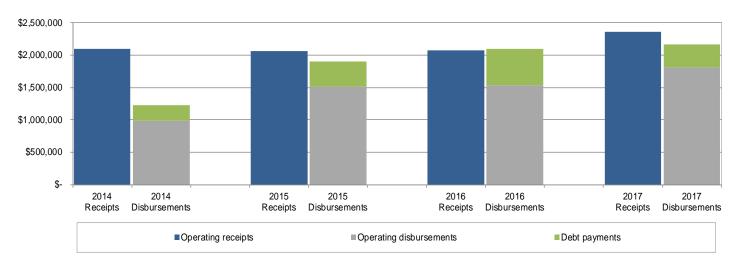


The minimum target cash balance is based off 33 percent of operating costs to reflect the City's budget reserve policy.

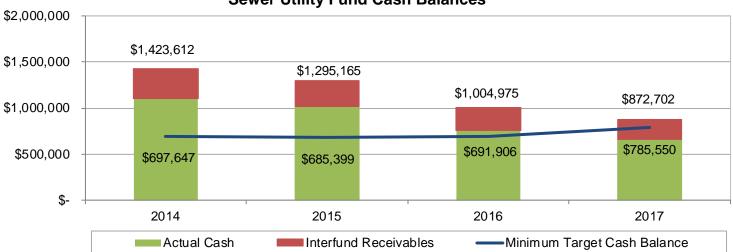
| | 2014 2015 | | 2016 | 2017 | |
|---------------|--------------|--------------|--------------|--------------|--|
| Bonds Payable | \$ 3,758,750 | \$ 7,048,815 | \$ 6,496,523 | \$ 6,260,050 | |



Sewer Utility Fund Cash Flows



Sewer Utility Fund Cash Balances

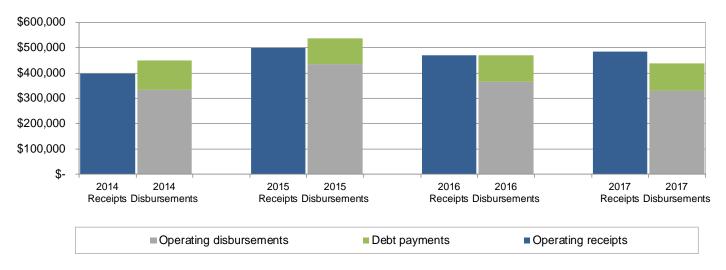


The minimum target cash balance is based off 33 percent of operating costs to reflect the City's budget reserve policy.

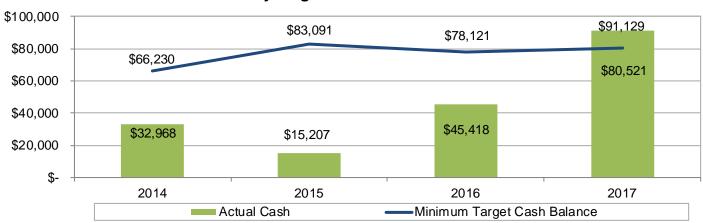
| | 2014 | 2015 | 2016 | 2017 |
|---------------|--------------|--------------|--------------|--------------|
| | | | | |
| Bonds Payable | \$ 1,268,847 | \$ 2,762,216 | \$ 2,280,458 | \$ 2,181,752 |



Recycling Fund Cash Flows



Recycling Fund Cash Balances

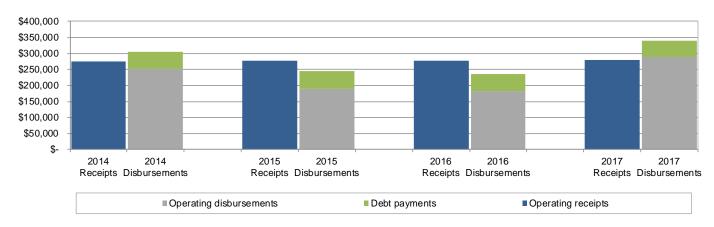


The minimum target cash balance is based off 16.7 percent of operating costs due to the fund's operating nature. The City does not have a budget reserve policy for this fund.

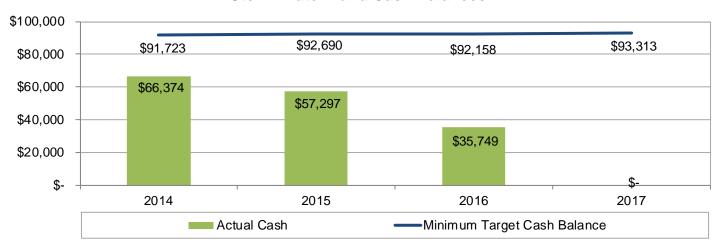
| | 2014 | 2015 | 2016 | 2017 |
|---------------|--------------|------------|------------|------------|
| | | | | |
| Bonds Payable | \$ 1,865,000 | \$ 935,000 | \$ 850,000 | \$ 760,000 |



Storm Water Fund Cash Flows



Storm Water Fund Cash Balances

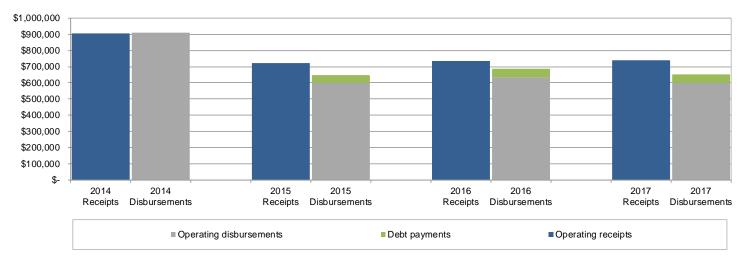


The minimum target cash balance is based off 33 percent of operating costs. The City does not have a budget reserve policy for this fund.

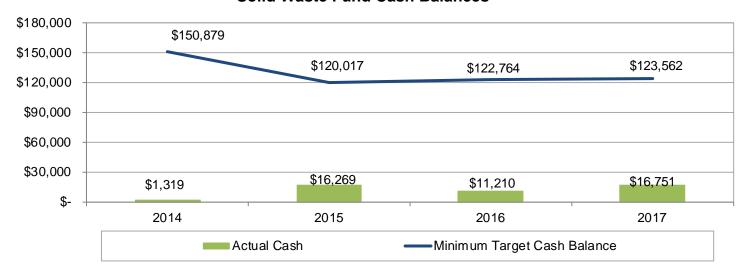
| | 2014 | 2015 | 2016 | 2017 | |
|---------------|------------|------------|------------|------------|--|
| Bonds Payable | \$ 420,000 | \$ 435,000 | \$ 396,000 | \$ 357,000 | |



Solid Waste Fund Cash Flows



Solid Waste Fund Cash Balances



The minimum target cash balance is based off 16.7 percent of operating costs due to the fund's operating nature. The City does not have a budget reserve policy for this fund.

| | 2014 | | 2014 2015 | | 2017 |
|----------------|------|--|----------------------|------------|------------|
| Bonds Payable | • | | \$ 360,000 | \$ 320,000 | \$ 280,000 |
| Bolius Fayable | φ | | φ 300,000 | φ 320,000 | \$ 200,000 |

We recommend the City continue to review rates annually and determine if increases are required to:

- Fund continuing operating expenses.
- Maintain contingency requirements for unexpected repairs.
- Provide for capital replacement requirements.



Ratio Analysis

The following captures a few ratios from the City's financial statements that give some additional information for trend and peer group analysis. The peer group average is derived from information available from the Office of the State Auditor for cities of the 3rd class (10,000 to 20,000). The majority of these ratios facilitate the use of economic resources focus and accrual basis of accounting at the government-wide level. A combination of liquidity (ability to pay its most immediate obligations), solvency (ability to pay its long-term obligations), funding (comparison of financial amounts and economic indicators to measure changes in financial capacity over time) and common-size (comparison of financial data with other cities regardless of size) ratios are shown below.

| | | | Year | | | |
|---|---|--------------------|----------------------|----------------------|----------------------|------------------------|
| Ratio | Calculation | Source | 2014 | 2015 | 2016 | 2017 |
| Debt to assets | Total liabilities/total assets | Government-wide | 40% 31% | 43% 34% | 45% 36% | 37% N/A |
| Debt service coverage | Net cash provided by operations enterprise fund debt payments | / Enterprise funds | 2.1 1.4 | 1.3 1.2 | 0.7 1.9 | 0.9 N/A |
| Debt per capita | Bonded debt/population | Government-wide | \$ 2,576 \$ 2,369 | \$ 2,821 \$ 2,400 | \$ 2,708 \$ 1,932 | \$ 2,298 <i>N/A</i> |
| Taxes per capita | Tax revenues/population | Government-wide | \$ 496 \$ 492 | \$ 514 \$ 504 | \$ 528 \$ 514 | \$ 543 <i>N/A</i> |
| Current expenditures per capita | Governmental fund current expenditures / population | Governmental funds | \$ 584 \$ 650 | \$ 569 \$ 633 | \$ 571 \$ 668 | \$ 586 N/A |
| Capital expenditures per capita | Governmental fund capital expenditures / population | Governmental funds | \$ 288 \$ 260 | \$ 666 \$ 374 | \$ 234 \$ 338 | \$ 103 <i>N/A</i> |
| Capital assets % left to depreciate - Governmental | Net capital assets/ gross capital assets | Government-wide | 53% 58% | 55% 58% | 53% 59% | 51% <i>N/A</i> |
| Capital assets % left to depreciate - Business-type | Net capital assets/ gross capital assets | Government-wide | 66% 60% | 68% 60% | 67% 60% | 66% N/A |

Represents City of North Mankato
Represents Peer Group Ratio



Debt-to-Assets Leverage Ratio (Solvency Ratio)

The debt-to-assets leverage ratio is a comparison of a city's total liabilities to its total assets or the percentage of total assets that are provided by creditors. It indicates the degree to which the City's assets are financed through borrowings and other long-term obligations (i.e. a ratio of 50 percent would indicate half of the assets are financing with outstanding debt).

Debt Service Coverage Ratio (Solvency Ratio)

The debt coverage ratio is a comparison of cash generated by operations to total debt service payments (principal and interest) of enterprise funds. This ratio indicates if there are sufficient cash flows from operations to meet debt service obligations. Except in cases where other nonoperating revenues (i.e. taxes, assessments, transfers from other funds, etc.) are used to fund debt service payments, an acceptable ratio would be above 1.

Bonded Debt per Capita (Funding Ratio)

This dollar amount is arrived at by dividing the total bonded debt by the population of the city and represents the amount of bonded debt obligation for each citizen of the city at the end of the year. The higher the amount, the more resources are needed in the future to retire these obligations through taxes, assessments or user fees.

Taxes per Capita (Funding Ratio)

This dollar amount is arrived at by dividing the total tax revenues by the population of the city and represents the amount of taxes for each citizen of the city for the year. The higher this amount is, the more reliant the city is on taxes to fund its operations.

Current Expenditures per Capita (Funding Ratio)

This dollar amount is arrived at by dividing the total current governmental expenditures by the population of the City and represents the amount of governmental expenditure for each citizen of the City during the year. Since this is generally based on ongoing expenditures, we would expect consistent annual per capita results.

Capital Expenditures per Capita (Funding Ratio)

This dollar amount is arrived at by dividing the total governmental capital outlay expenditures by the population of the City and represents the amount of capital expenditure for each citizen of the City during the year. Since projects are not always recurring, the per capita amount will fluctuate from year to year.

Capital Assets Percentage (Common-size Ratio)

This percentage represents the percent of governmental or business-type capital assets that are left to be depreciated. The lower this percentage, the older the city's capital assets are and may need major repairs or replacements in the near future. A higher percentage may indicate newer assets being constructed or purchased and may coincide with higher debt ratios or bonded debt per capita.



Future Accounting Standard Changes

The following Governmental Accounting Standards Board (GASB) Statements have been issued and may have an impact on future City financial statements: (1)

GASB Statement No. 75 - Accounting and Financial Reporting for Postemployment Benefit Plans Other than Pension

Summary

The primary objective of this Statement is to improve accounting and financial reporting by state and local governments for postemployment benefits other than pensions (other postemployment benefits or OPEB). It also improves information provided by state and local governmental employers about financial support for OPEB that is provided by other entities. This Statement results from a comprehensive review of the effectiveness of existing standards of accounting and financial reporting for all postemployment benefits (pensions and OPEB) with regard to providing decision-useful information, supporting assessments of accountability and interperiod equity, and creating additional transparency.

This Statement replaces the requirements of Statements No. 45, Accounting and Financial Reporting by Employers for Postemployment Benefits Other than Pensions, as amended, and No. 57, OPEB Measurements by Agent Employers and Agent Multiple-Employer Plans, for OPEB. Statement No. 74, Financial Reporting for Postemployment Benefit Plans Other than Pension Plans, establishes new accounting and financial reporting requirements for OPEB plans.

The scope of this Statement addresses accounting and financial reporting for OPEB that is provided to the employees of state and local governmental employers. This Statement establishes standards for recognizing and measuring liabilities, deferred outflows of resources, deferred inflows of resources, and expense/expenditures. For defined benefit OPEB, this Statement identifies the methods and assumptions that are required to be used to project benefit payments, discount projected benefit payments to their actuarial present value, and attribute that present value to periods of employee service. Note disclosure and required supplementary information requirements about defined benefit OPEB also are addressed.

In addition, this Statement details the recognition and disclosure requirements for employers with payables to defined benefit OPEB plans that are administered through trusts that meet the specified criteria and for employers whose employees are provided with defined contribution OPEB. This Statement also addresses certain circumstances in which a nonemployer entity provides financial support for OPEB of employees of another entity.

In this Statement, distinctions are made regarding the particular requirements depending upon whether the OPEB plans through which the benefits are provided are administered through trusts that meet the following criteria:

- Contributions from employers and nonemployer contributing entities to the OPEB plan and earnings on those contributions are irrevocable.
- OPEB plan assets are dedicated to providing OPEB to plan members in accordance with the benefit terms.
- OPEB plan assets are legally protected from the creditors of employers, nonemployer contributing entities, the OPEB plan administrator, and the plan members.

Effective Date

This Statement is effective for fiscal years beginning after June 15, 2017. Earlier application is encouraged.

How the Changes in This Statement Will Improve Financial Reporting

The requirements of this Statement will improve the decision-usefulness of information in employer and governmental nonemployer contributing entity financial reports and will enhance its value for assessing accountability and interperiod equity by requiring recognition of the entire OPEB liability and a more comprehensive measure of OPEB expense. Decision-usefulness and accountability also will be enhanced through new note disclosures and required supplementary information, as follows:

- More robust disclosures of assumptions will allow for better informed assessments of the reasonableness of OPEB measurements.
- Explanations of how and why the OPEB liability changed from year to year will improve transparency.



- The summary OPEB liability information, including ratios, will offer an indication of the extent to which the total OPEB liability is covered by resources held by the OPEB plan, if any.
- For employers that provide benefits through OPEB plans that are administered through trusts that meet the specified criteria, the contribution schedules will provide measures to evaluate decisions related to contributions.

The consistency, comparability, and transparency of the information reported by employers and governmental nonemployer contributing entities about OPEB transactions will be improved by requiring:

- The use of a discount rate that considers the availability of the OPEB plan's fiduciary net position associated with
 the OPEB of current active and inactive employees and the investment horizon of those resources, rather than
 utilizing only the long-term expected rate of return regardless of whether the OPEB plan's fiduciary net position is
 projected to be sufficient to make projected benefit payments and is expected to be invested using a strategy to
 achieve that return.
- A single method of attributing the actuarial present value of projected benefit payments to periods of employee service, rather than allowing a choice among six methods with additional variations.
- Immediate recognition in OPEB expense, rather than a choice of recognition periods, of the effects of changes of benefit terms.
- Recognition of OPEB expense that incorporates deferred outflows of resources and deferred inflows of resources related to OPEB over a defined, closed period, rather than a choice between an open or closed period.

GASB Statement No. 83 - Certain Asset Retirement Obligations

Summary

This Statement addresses accounting and financial reporting for certain asset retirement obligations (AROs). An ARO is a legally enforceable liability associated with the retirement of a tangible capital asset. A government that has legal obligations to perform future asset retirement activities related to its tangible capital assets should recognize a liability based on the guidance in this Statement.

This Statement establishes criteria for determining the timing and pattern of recognition of a liability and a corresponding deferred outflow of resources for AROs. This Statement requires that recognition occur when the liability is both incurred and reasonably estimable. The determination of when the liability is incurred should be based on the occurrence of external laws, regulations, contracts, or court judgments, together with the occurrence of an internal event that obligates a government to perform asset retirement activities. Laws and regulations may require governments to take specific actions to retire certain tangible capital assets at the end of the useful lives of those capital assets, such as decommissioning nuclear reactors and dismantling and removing sewage treatment plants. Other obligations to retire tangible capital assets may arise from contracts or court judgments. Internal obligating events include the occurrence of contamination, placing into operation a tangible capital asset that is required to be retired, abandoning a tangible capital asset before it is placed into operation, or acquiring a tangible capital asset that has an existing ARO.

This Statement requires the measurement of an ARO to be based on the best estimate of the current value of outlays expected to be incurred. The best estimate should include probability weighting of all potential outcomes, when such information is available or can be obtained at reasonable cost. If probability weighting is not feasible at reasonable cost, the most likely amount should be used. This Statement requires that a deferred outflow of resources associated with an ARO be measured at the amount of the corresponding liability upon initial measurement.

This Statement requires the current value of a government's AROs to be adjusted for the effects of general inflation or deflation at least annually. In addition, it requires a government to evaluate all relevant factors at least annually to determine whether the effects of one or more of the factors are expected to significantly change the estimated asset retirement outlays. A government should remeasure an ARO only when the result of the evaluation indicates there is a significant change in the estimated outlays. The deferred outflows of resources should be reduced and recognized as outflows of resources (for example, as an expense) in a systematic and rational manner over the estimated useful life of the tangible capital asset.

A government may have a minority share (less than 50 percent) of ownership interest in a jointly owned tangible capital asset in which a nongovernmental entity is the majority owner and reports its ARO in accordance with the guidance of another recognized accounting standards setter. Additionally, a government may have a minority share of ownership interest in a jointly owned tangible capital asset in which no joint owner has a majority ownership, and a nongovernmental joint owner that has operational responsibility for the jointly owned tangible capital asset reports the associated ARO in accordance with the guidance of another recognized accounting standards setter. In both situations, the government's minority share of an ARO should be reported using the measurement produced by the nongovernmental majority owner or the nongovernmental minority owner that has operational responsibility, without adjustment to conform to the liability measurement and recognition requirements of this Statement.

In some cases, governments are legally required to provide funding or other financial assurance for their performance of asset retirement activities. This Statement requires disclosure of how those funding and assurance requirements are being met by a government, as well as the amount of any assets restricted for payment of the government's AROs, if not separately displayed in the financial statements.

This Statement also requires disclosure of information about the nature of a government's AROs, the methods and assumptions used for the estimates of the liabilities, and the estimated remaining useful life of the associated tangible capital assets. If an ARO (or portions thereof) has been incurred by a government but is not yet recognized because it is not reasonably estimable, the government is required to disclose that fact and the reasons therefor. This Statement requires similar disclosures for a government's minority shares of AROs.

Effective Date

The requirements of this Statement are effective for reporting periods beginning after June 15, 2018. Earlier application is encouraged.

How the Changes in This Statement Will Improve Financial Reporting

This Statement will enhance comparability of financial statements among governments by establishing uniform criteria for governments to recognize and measure certain AROs, including obligations that may not have been previously reported. This Statement also will enhance the decision-usefulness of the information provided to financial statement users by requiring disclosures related to those AROs.

GASB Statement No. 84 - Fiduciary Activities

Summary

The objective of this Statement is to improve guidance regarding the identification of fiduciary activities for accounting and financial reporting purposes and how those activities should be reported.

This Statement establishes criteria for identifying fiduciary activities of all state and local governments. The focus of the criteria generally is on (1) whether a government is controlling the assets of the fiduciary activity and (2) the beneficiaries with whom a fiduciary relationship exists. Separate criteria are included to identify fiduciary component units and postemployment benefit arrangements that are fiduciary activities.

An activity meeting the criteria should be reported in a fiduciary fund in the basic financial statements. Governments with activities meeting the criteria should present a statement of fiduciary net position and a statement of changes in fiduciary net position. An exception to that requirement is provided for a business-type activity that normally expects to hold custodial assets for three months or less.

This Statement describes four fiduciary funds that should be reported, if applicable: (1) pension (and other employee benefit) trust funds, (2) investment trust funds, (3) private-purpose trust funds, and (4) custodial funds. Custodial funds generally should report fiduciary activities that are not held in a trust or equivalent arrangement that meets specific criteria.



A fiduciary component unit, when reported in the fiduciary fund financial statements of a primary government, should combine its information with its component units that are fiduciary component units and aggregate that combined information with the primary government's fiduciary funds.

This Statement also provides for recognition of a liability to the beneficiaries in a fiduciary fund when an event has occurred that compels the government to disburse fiduciary resources. Events that compel a government to disburse fiduciary resources occur when a demand for the resources has been made or when no further action, approval, or condition is required to be taken or met by the beneficiary to release the assets.

Effective Date

The requirements of this Statement are effective for reporting periods beginning after December 15, 2018. Earlier application is encouraged.

How the Changes in This Statement Will Improve Financial Reporting

The requirements of this Statement will enhance consistency and comparability by (1) establishing specific criteria for identifying activities that should be reported as fiduciary activities and (2) clarifying whether and how business-type activities should report their fiduciary activities. Greater consistency and comparability enhances the value provided by the information reported in financial statements for assessing government accountability and stewardship.

GASB Statement No. 85 - Omnibus 2017

Summary

The objective of this Statement is to address practice issues that have been identified during implementation and application of certain GASB Statements. This Statement addresses a variety of topics including issues related to blending component units, goodwill, fair value measurement and application, and postemployment benefits (pensions and other postemployment benefits [OPEB]). Specifically, this Statement addresses the following topics:

- Blending a component unit in circumstances in which the primary government is a business-type activity that reports in a single column for financial statement presentation
- · Reporting amounts previously reported as goodwill and "negative" goodwill
- · Classifying real estate held by insurance entities
- Measuring certain money market investments and participating interest-earning investment contracts at amortized cost
- Timing of the measurement of pension or OPEB liabilities and expenditures recognized in financial statements prepared using the current financial resources measurement focus
- Recognizing on-behalf payments for pensions or OPEB in employer financial statements
- Presenting payroll-related measures in required supplementary information for purposes of reporting by OPEB plans and employers that provide OPEB
- Classifying employer-paid member contributions for OPEB
- Simplifying certain aspects of the alternative measurement method for OPEB
- Accounting and financial reporting for OPEB provided through certain multiple-employer defined benefit OPEB plans.

Effective Date

The requirements of this Statement are effective for reporting periods beginning after June 15, 2017. Earlier application is encouraged.

How the Changes in This Statement Will Improve Financial Reporting

The requirements of this Statement will enhance consistency in the application of accounting and financial reporting requirements. Consistent reporting will improve the usefulness of information for users of state and local government financial statements.

People

GASB Statement No. 86 - Certain Debt Extinguishment Issues

Summary

The primary objective of this Statement is to improve consistency in accounting and financial reporting for in-substance defeasance of debt by providing guidance for transactions in which cash and other monetary assets acquired with only existing resources—resources other than the proceeds of refunding debt—are placed in an irrevocable trust for the sole purpose of extinguishing debt. This Statement also improves accounting and financial reporting for prepaid insurance on debt that is extinguished and notes to financial statements for debt that is defeased in substance.

Effective Date

The requirements of this Statement are effective for reporting periods beginning after June 15, 2017. Earlier application is encouraged.

How the Changes in This Statement Will Improve Accounting and Financial Reporting

The requirements of this Statement will increase consistency in accounting and financial reporting for debt extinguishments by establishing uniform guidance for derecognizing debt that is defeased in substance, regardless of how cash and other monetary assets placed in an irrevocable trust for the purpose of extinguishing that debt were acquired. The requirements of this Statement also will enhance consistency in financial reporting of prepaid insurance related to debt that has been extinguished. In addition, this Statement will enhance the decision-usefulness of information in notes to financial statements regarding debt that has been defeased in substance.

GASB Statement No. 87 - Leases

Summary

The objective of this Statement is to better meet the information needs of financial statement users by improving accounting and financial reporting for leases by governments. This Statement increases the usefulness of governments' financial statements by requiring recognition of certain lease assets and liabilities for leases that previously were classified as operating leases and recognized as inflows of resources or outflows of resources based on the payment provisions of the contract. It establishes a single model for lease accounting based on the foundational principle that leases are financings of the right to use an underlying asset. Under this Statement, a lessee is required to recognize a lease liability and an intangible right-to-use lease asset, and a lessor is required to recognize a lease receivable and a deferred inflow of resources, thereby enhancing the relevance and consistency of information about governments' leasing activities.

Effective Date and Transition

The requirements of this Statement are effective for reporting periods beginning after December 15, 2019. Earlier application is encouraged.

Leases should be recognized and measured using the facts and circumstances that exist at the beginning of the period of implementation (or, if applied to earlier periods, the beginning of the earliest period restated). However, lessors should not restate the assets underlying their existing sales-type or direct financing leases. Any residual assets for those leases become the carrying values of the underlying assets.



How the Changes in This Statement Will Improve Accounting and Financial Reporting

This Statement will increase the usefulness of governments' financial statements by requiring reporting of certain lease liabilities that currently are not reported. It will enhance comparability of financial statements among governments by requiring lessees and lessors to report leases under a single model. This Statement also will enhance the decision-usefulness of the information provided to financial statement users by requiring notes to financial statements related to the timing, significance, and purpose of a government's leasing arrangements.

(1) *Note*. From GASB Pronouncements Summaries. Copyright 2017 by the Financial Accounting Foundation, 401 Merritt 7, Norwalk, CT 06856, USA, and is reproduced with permission.

* * * * *

Restriction on Use

This communication is intended solely for the information and use of the City Council, management and the Minnesota Office of the State Auditor and is not intended and should not be used by anyone other than those specified parties.

Our audit would not necessarily disclose all weaknesses in the system because it was based on selected tests of the accounting records and related data. The comments and recommendations in the report are purely constructive in nature, and should be read in this context.

If you have any questions or wish to discuss any of the items contained in this letter, please feel free to contact us at your convenience. We wish to thank you for the continued opportunity to be of service and for the courtesy and cooperation extended to us by your staff.

ABDO, EICK & MEYERS, LLP Mankato, Minnesota

Olldo Eich & Mayus, LlP

June 19, 2018

